Sentiment Analysis of Twitter Data: A Survey of Techniques

Vishal A. Kharde
Department of Computer Engg,
Pune Institute of Computer Technology,Pune
University of Pune (India)

S.S. Sonawane
Department of Computer Engg,
Pune Institute of Computer Technology,Pune
University of Pune (India)

ABSTRACT

With the advancement of web technology and its growth, there is a huge volume of data present in the web for internet users and a lot of data is generated too. Internet has become a platform for online learning, exchanging ideas and sharing opinions. Social networking sites like Twitter, Facebook, Google+ are rapidly gaining popularity as they allow people to share and express their views about topics, have discussion with different communities, or post messages across the world. There has been lot of work in the field of sentiment analysis of twitter data. This survey focuses mainly on sentiment analysis of twitter data which is helpful to analyze the information in the tweets where opinions are highly unstructured, heterogeneous and are either positive or negative, or neutral in some cases. In this paper, we provide a survey and a comparative analyses of existing techniques for opinion mining like machine learning and lexicon-based approaches, together with evaluation metrics. Using various machine learning algorithms like Naive Bayes, Max Entropy, and Support Vector Machine, we provide research on twitter data streams. We have also discussed general challenges and applications of Sentiment Analysis on Twitter.

Keywords

Twitter, Sentiment analysis (SA), Opinion mining, Machine learning, Naive Bayes (NB), Maximum Entropy, Support Vector Machine (SVM).

1. INTRODUCTION

Nowadays, the age of Internet has changed the way people express their views, opinions. It is now mainly done through blog posts, online forums, product review websites, social media ,etc. Nowadays, millions of people are using social network sites like Facebook, Twitter, Google Plus, etc. to express their emotions, opinion and share views about their daily lives. Through the online communities, we get an interactive media where consumers inform and influence others through forums. Social media is generating a large volume of sentiment rich data in the form of tweets, status updates, blog posts, comments, reviews, etc. Moreover, social media provides an opportunity for businesses by giving a platform to connect with their customers for advertising. People mostly depend upon user generated content over online to a great extent for decision making. For e.g. if someone wants to buy a product or wants to use any service, then they firstly look up its reviews online, discuss about it on social media before taking a decision. The amount of content generated by users is too vast for a normal user to analyze. So there is a need to automate this, various sentiment analysis techniques are widely used.

Sentiment analysis (SA)tells user whether the information about the product is satisfactory or not before they buy it. Marketers and firms use this analysis data to understand about

their products or services in such a way that it can be offered as per the user's requirements.

Textual Information retrieval techniques mainly focus on processing, searching or analyzing the factual data present. Facts have an objective component but, there are some other textual contents which express subjective characteristics. These contents are mainly opinions, sentiments, appraisals, attitudes, and emotions, which form the core of Sentiment Analysis (SA). It offers many challenging opportunities to develop new applications, mainly due to the huge growth of available information on online sources like blogs and social networks. For example, recommendations of items proposed by a recommendation system can be predicted by taking into account considerations such as positive or negative opinions about those items by making use of SA.

2. SENTIMENT ANALYSIS

Sentiment analysis can be defined as a process that automates mining of attitudes, opinions, views and emotions from text, speech, tweets and database sources through Natural Language Processing (NLP). Sentiment analysis involves classifying opinions in text into categories like "positive" or "negative" or "neutral". It's also referred as subjectivity analysis, opinion mining, and appraisal extraction.

The words opinion, sentiment, view and belief are used interchangeably but there are differences between them.

- Opinion: A conclusion open to dispute (because different experts have different opinions)
- View: subjective opinion
- Belief: deliberate acceptance and intellectual assent
- Sentiment: opinion representing one's feelings

An example for terminologies for Sentiment Analysis is as given below,

<SENTENCE> = The story of the movie was weak and boring

<OPINION HOLDER> =<author>

<OBJECT> = <movie>

<FEATURE> = <story>

<OPINION >= <weak><boring>

<POLARITY> = <negative>

Sentiment Analysis is a term that include many tasks such as sentiment extraction, sentiment classification, subjectivity classification, summarization of opinions or opinion spam detection, among others. It aims to analyze people's sentiments, attitudes, opinions emotions, etc. towards elements such as, products, individuals, topics ,organizations, and services.

Mathematically we can represent an opinion as a quintuple (o, f, so, h, t), where

o = object;

f = feature of the object o;

so= orientation or polarity of the opinion on feature f of object o:

h = opinion holder;

t = time when the opinion is expressed.

Object: An entity which can be a, person, event, product ,organization, or topic

Feature: An attribute (or a part) of the object with respect to which evaluation is made.

Opinion orientation or polarity: The orientation of an opinion on a feature f represent whether the opinion is positive, negative or neutral .

Opinion holder: The holder of an opinion is the person or organization or an entitythat expresses the opinion.

In recent years a lot of work has been done in the field of "Sentiment Analysis on Twitter" by number of researchers. In its early stage it was intended for binary classification which assigns opinions or reviews to bipolar classes such as positive or negative only.

Pak and Paroubek(2010) [1] proposed a model to classify the tweets as objective, positive and negative. They created a twitter corpus by collecting tweets using Twitter API and automatically annotating those tweets using emoticons. Using that corpus, theydeveloped a sentiment classifier based on the multinomial Naive Bayes method that uses features like N-gram and POS-tags. The training set they used was less efficient since it contains only tweets having emoticons.

Parikh and Movassate(2009) [2] implemented two models, a Naive Bayes bigram model and a Maximum Entropy model to classify tweets. They found that the Naive Bayes classifiers worked much better than the Maximum Entropy model.

Go and L.Huang (2009) [3] proposed a solution for sentiment analysis for twitter data by using distant supervision, in which their training data consisted of tweets with emoticons which served as noisy labels. They build models using Naive Bayes, MaxEnt and Support Vector Machines (SVM). Their feature space consisted of unigrams, bigrams and POS. They concluded that SVM outperformed other models and that unigram were more effective as features.

Barbosa et al.(2010) [4] designed a two phase automatic sentiment analysis method for classifying tweets. They classified tweets as objective or subjective and then in second phase, the subjective tweets were classified as positive or negative. The feature space used included retweets, hashtags, link, punctuation and exclamation marks in conjunction with features like prior polarity of words and POS.

Bifet and Frank(2010) [5] used Twitter streaming data provided by Firehouse API, which gave all messages from every user which are publicly available in real-time. They experimented multinomial naive Bayes, stochastic gradient descent, and the Hoeffding tree. They arrived at a conclusion that SGD-based model, when used with an appropriate learning rate was the better than the rest used.

Agarwal et al. (2011)[6] developed a 3-way model for classifying sentiment into positive, negative and neutral

classes. They experimented with models such as: unigram model, a feature based model and a tree kernel based model. For tree kernel based model they represented tweets as a tree. The feature based model uses 100 features and the unigram model uses over 10,000 features. They arrived on a conclusion that features which combine prior polarity of words with their parts-of-speech(pos) tags are most important and plays a major rolein the classification task. The tree kernel based model outperformed the other two models.

Davidov et al.,(2010) [7] proposed a approach to utilize Twitter user-defined hastags in tweets as a classification of sentiment type using punctuation, single words, n-grams and patterns as different feature types, which are then combined into a single feature vector for sentiment classification. They made use of K-Nearest Neighbor strategy to assign sentiment labels by constructing a feature vector for each example in the training and test set.

Po-Wei Liang et.al.(2014) [8] used Twitter API to collect twitter data. Their training data falls in three different categories (camera, movie, mobile). The data is labeled as positive, negative and non-opinions. Tweets containing opinions were filtered. Unigram Naive Bayes model was implemented and the Naive Bayes simplifying independence assumption was employed. They also eliminated useless features by using the Mutual Information and Chi square feature extraction method. Finally, the orientation of an tweet is predicted, i.e. positive or negative.

Pablo et. al. [9] presented variations of Naive Bayes classifiers for detecting polarity of English tweets. Two different variants of Naive Bayes classifiers were built namely Baseline (trained to classify tweets as positive, negative and neutral), and Binary (makes use of a polarity lexicon and classifies as positive and negative. Neutral tweets neglected). The features considered by classifiers were Lemmas (nouns, verbs, adjectives and adverbs), Polarity Lexicons, and Multiword from different sources and Valence Shifters.

Turney et al [11] used bag-of-words method for sentiment analysis in which the relationships between words was not at all considered and a document is represented as just a collection of words. To determine the sentiment for the whole document, sentiments of every word was determined and those values are united with some aggregation functions.

Kamps et al. [12] used the lexical database WordNet to determine the emotional content of a word along different dimensions. They developed a distance metric on WordNet and determined semantic polarity of adjectives.

Xia et al. [13] used an ensemble framework for Sentiment Classification which is obtained by combining various feature sets and classification techniques. In thier work, they used two types of feature sets (Part-of-speech information and Word-relations) and three base classifiers (Naive Bayes, Maximum Entropy and Support Vector Machines) . They applied ensemble approaches like fixed combination, weighted combination and Meta-classifier combination for sentiment classification and obtained better accuracy.

Luoet. al. [14] highlighted the challenges and an efficient techniques to mine opinions from Twitter tweets. Spam and wildly varying language makes opinion retrieval within Twitter challenging task.

A General model for sentiment analysis is as follows,

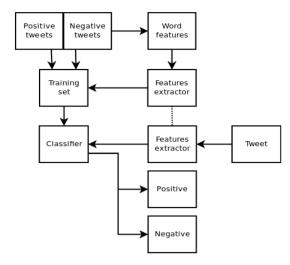


Fig.1. Sentiment Analysis Architecture

Following are the phases required for sentiment analysis of twitter data,

2.1 Pre-processing of the datasets

A tweet contains a lot of opinions about the data which are expressed in different ways by different users .The twitter dataset used in this survey work is already labeled into two classes viz. negative and positive polarity and thus the sentiment analysis of the data becomes easy to observe the effect of various features. The raw data having polarity is highly susceptible to inconsistency and redundancy. Preprocessing of tweet include following points,

- Remove all URLs (e.g. www.xyz.com), hash tags (e.g. #topic), targets (@username)
- Correct the spellings; sequence of repeated characters is to be handled
- Replace all the emotions with their sentiment.
- Remove all punctuations ,symbols, numbers
- Remove Stop Words
- Expand Acronyms(we can use a acronym dictionary)
- Remove Non-English Tweets

Table 1. Publicly Available Datasets For Twitter

HASH	Tweets	http://demeter.inf	31,861 Pos
		.ed.ac.uk	tweets 64,850
			Neg tweets,
			125,859 Neu
			tweets
EMOT	Tweets	http://twittersenti	230,811 Pos&
	and	ment.appspot.co	150,570 Neg
	Emoticons	m	tweets
ISIEVE	Tweets	www.i-sieve.com	1,520 Pos
			tweets,200 Neg
			tweets, 2,295
			Neu tweets
Columbia	Tweets	Email:	11,875 tweets
univ.dataset		apoorv@cs.colum	
		bia.edu	
Patient	Opinions	http://patientopin	2000 patient
dataset		ion.org.uk	opinions

		1	
Sample	Tweets	http://goo.gl/UQv	667 tweets
		dx	
Stanford	Movie	http://ai.stanford.	50000 movie
dataset	Reviews	edu/~amaas/data/	reviews
		sentiment/	
Stanford	Tweets	http://cs.stanford.	4 million
		edu/people/alecm	tweets
		go/trainingandtest	categorized as
		data.zip	positive and
		'	negative
Spam	Spam	http://myleott.co	400 deceptive
dataset	Reviews	m/op_spam	and 400
			truthful
			reviews in
			positive and
			negative
			category.
Soe dataset	Sarcasm	http://nlds.soe.uc	1,000
	and nasty	sc.edu/iac	discussions,
	reviews	,	~390,000
			posts, and
			some ~
			73,000,000
			words

2.2 Feature Extraction

The preprocessed dataset has many distinctive properties. In the feature extraction method, we extract the aspects from the processed dataset. Later this aspect are used to compute the positive and negative polarity in a sentence which is useful for determining the opinion of the individuals using models like unigram, bigram [18].

Machine learning techniques require representing the key features of text or documents for processing. These key features are c o n s i d e r e d as feature vectors which are used for the classification task..Some examples features that have been reported in literature are:

1. Words And Their Frequencies:

Unigrams, bigrams and n-gram models with their frequency counts are considered as features. There has been more research on using word presence rather than frequencies to better describe this feature. Panget al. [23] showed better results by using presence instead of frequencies.

2. Parts Of Speech Tags

Parts of speech like adjectives, adverbs and somegroups of verbs and nouns are good indicators of subjectivity and sentiment. We can generate syntactic dependency patterns by parsing or dependency trees.

3. Opinion Words And Phrases

Apart from specific words, some phrases and idioms which convey sentiments can be used as features. e.g. cost someone an arm and leg.

4. Position Of Terms

The position of a term with in a text can affect on how much the term makes difference in overall sentiment of the text.

5. Negation

Negation is an important but difficult feature to interpret. The presence of a negation usually changes the polarity of the opinion..

e.g., I am not happy.

6. Syntax

Syntactic patterns like collocations are used as features to learn subjectivity patterns by many of the researchers.

2.3 Training

Supervised learning is an important technique for solving classification problems. Training the classifier makes it easier for future predictions for unknown data.

2.4 Classification

2.4.1 Naive Bayes:

It is a probabilistic classifier and can learn the pattern of examining a set of documents that has been categorized [9]. It compares the contents with the list of words to classify the documents to their right category or class. Let d be the tweet and c* be a class that is assigned to d, where

$$C^* = \arg mac_c P_{NB}(c \mid d)$$

$$P_{NB}(c \mid d) = \frac{(P(c)) \sum_{i=1}^{m} p(f \mid c)^{n_{i(d)}}}{P(d)}$$

From the above equation, 'f' is a 'feature', count of feature (fi) is denoted with $n_i(d)$ and is present in d which represents a tweet. Here, m denotes no. of features.

Parameters P(c) and P(f|c) are computed through maximum likelihood estimates, and smoothing is utilized for unseen features. To train and classify using Naïve Bayes Machine Learning technique ,we can use the Python NLTK library .

2.4.2 Maximum Entropy

In Maximum Entropy Classifier, no assumptions are taken regarding the relationship in between the features extracted from dataset. This classifier always tries to maximize the entropy of the system by estimating the conditional distribution of the class label.

Maximum entropy even handles overlap feature and is same as logistic regression method which finds the distribution over classes. The conditional distribution is defined as MaxEnt makes no independence assumptions for its features, unlike Naive Bayes.

The model is represented by the following:

$$P_{ME}(c \mid d, \lambda) = \frac{\exp[\sum_{i} \lambda_{i} f_{i}(c, d)]}{\sum_{c} \exp[\sum_{i} \lambda_{i} f_{i}(c, d)]}$$

Where c is the class,d is the tweet and λ_i is the weight vector. The weight vectors decide the importance of a feature in classification.

2.4.3 Support Vector Machine:

Support vector machine analyzes the data, define the decision boundaries and uses the kernels for computation which are performed in input space[15]. The input data are two sets of vectors of size m each. Then every data which represented as a vector is classified into a class. Nextly we find a margin between the two classes that is far from any document. The distance defines the margin of the classifier, maximizing the

margin reduces indecisive decisions. SVM also supports classification and regression which are useful for statistical learning theory and it also helps recognizing the factors precisely, that needs to be taken into account, to understand it successfully.

3. APPROACHES FOR SENTIMENT ANALYSIS

There are mainly two techniques for sentiment analysis for the twitter data:

3.1 Machine Learning Approaches

Machine learning based approach uses classification technique to classify text into classes. There are mainly two types of machine learning techniques

3.1.1. Unsupervised learning:

It does not consist of a category and they do not provide with the correct targets at all and therefore rely on clustering.

3.1.2. Supervised learning:

It is based on labeled dataset and thus the labels are provided to the model during the process. These labeled dataset are trained to get meaningful outputs when encountered during decisionmaking.

The success of both this learning methods is mainly depends on the selection and extraction of the specific set of features used to detect sentiment.

The machine learning approach applicable to sentiment analysis mainly belongs to supervised classification. In a machine learning techniques, two sets of data are needed:

- 1. Training Set
- 2. Test Set.

A number of machine learning techniques have been formulated to classify the tweets into classes. Machine learning techniques like Naive Bayes (NB), maximum entropy (ME), and support vector machines (SVM) have achieved great success in sentiment analysis.

Machine learning starts with collecting training dataset. Nextly we train a classifier on the training data. Once a supervised classification technique is selected, an important decision to make is to select feature. They can tell us how documents are represented.

The most commonly used features in sentiment classification are

- Term presence and their frequency
- Part of speech information
- Negations
- Opinion words and phrases

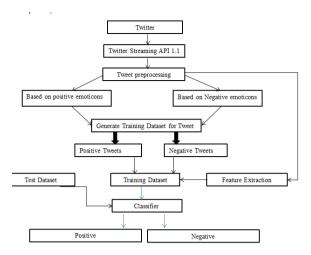


Fig.2 Sentiment Classification Based On Emoticons

With respect to supervised techniques, support vector machines (SVM), Naive Bayes, Maximum Entropy are some of the most common techniques used.

Whereas semi-supervised and unsupervised techniques are proposed when it is not possible to have an initial set of labeled documents/opinions to classify the rest of items

3.2 Lexicon-Based Approaches

Lexicon based method [20] uses sentiment dictionary with opinion words and match them with the data to determine polarity. They assigns sentiment scores to the opinion words describing how Positive, Negative and Objective the words contained in the dictionary are.

Lexicon-based approaches mainly rely on a sentiment lexicon, i.e., a collection of known and precompiled sentiment terms, phrases and even idioms, developed for traditional genres of communication, such as the Opinion Finder lexicon;

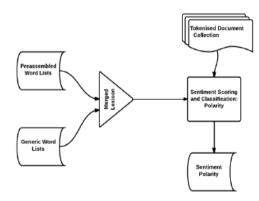


Fig 3.Lexicon-Based Model

There are Two sub classifications for this approach:

3.2.1.Dictionary-based:

It is based on the usage of terms (seeds) that are usually collected and annotated manually. This set grows by searching the synonyms and antonyms of a dictionary. An example of that dictionary is WordNet, which is used to develop a thesaurus called SentiWordNet.

Drawback: Can't deal with domain and context specific orientations.

3.2.2. Corpus-Based:

The corpus-based approach have objective of providing dictionaries related to a specific domain. These dictionaries are generated from a set of seed opinion terms that grows through the search of related words by means of the use of either statistical or semantic techniques.

- Methods based on statistics: Latent Semantic Analysis (LSA).
- Methods based on semantic such as the use of synonyms and antonyms or relationships from thesaurus like WordNet may also represent an interesting solution.

According to the performance measures like precision and recall, we provide a comparative study of existing techniques for opinion mining, including machine learning, lexicon-based approaches, cross domain and cross-lingual approaches, etc., as shown in Table 2.

Table 2. Performance Comparison Of Sentiment Analysis
Methods

	Method	Data Set	Acc.	Author
Machine Learning	SVM	Movie reviews	86.40%	Pang, Lee[23]
	CoTraining SVM	Twitter	82.52%	Liu[14]
	Deep learning	Stanford Sentimen t Treebank	80.70%	Richard[18]
Lexical based	Corpus	Product reviews	74.00%	Turkey
	Dictionary	Amazon's Mechani cal Turk		Taboada[20]
Cross-	Ensemble	Amazon	81.00%	Wan,X[16]
lingual	Co-Train	Amazon, ITI68	81.30%	Wan,X.[16]
	EWGA	IMDb movie review	>90%	Abbasi,A.
	CLMM	MPQA,N TCIR,ISI	83.02%	Mengi
Cross- domain	Active Learning	Book, DVD, Electroni	80% (avg)	Li, S
Gomani	Thesaurus SFA	cs, Kitchen		Bollegala[22] Pan S J[15]

4. SENTIMENT ANALYSIS TASKS

Sentiment analysis is a challenging interdisciplinary task which includes natural language processing, web mining and machine learning. It is a complex task and can be decomposed into following tasks, viz:

- Subjectivity Classification
- Sentiment Classification

- Complimentary Tasks
 - ObjectHolderExtraction
 - Object/Feature Extraction

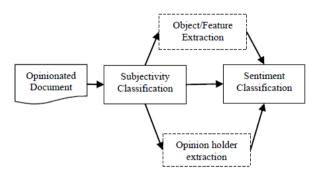


Fig.4 Sentiment Analysis Tasks

A. Subjectivity classification

Subjectivity classification is the task of classifying sentences as opinionated or not opinionated.

Let $S = \{s_1, \ldots, s_n\}$ be a set of sentences in document D. The problem of subjectivity classification is to identify sentences used to represent opinions and other forms of subjectivity(subjective sentences set S_s) from sentences used to objectively present factual information (objective sentences set S_o), where $S_sUS_o=S$.

B. Sentiment Classification

Once the task of finding whether a sentence is opinionated is done, we have to find the polarity of the sentence i.e., whether it expresses a positive or negative opinion. Sentiment classification can be a binary classification (positive or negative),multi-class classification(extremely negative, negative, neutral, positive or extremely positive),regression or ranking.

Depending upon the application of sentiment analysis, subtasks of opinion holder extraction and object feature extraction can be treated as optional.

C. Complimentary Tasks

OpinionHolder Extraction

It is the discovery of opinion holders or sources. Detection of opinion holder is to recognize direct or indirect sources of opinion.

• Object /Feature Extraction

It is the discovery of the target entity.

5. LEVELS OF SENTIMENT ANALYSIS

Tasks described in the previous section can be done at several levels of granularity.

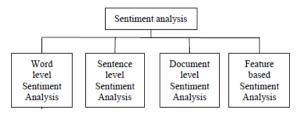


Fig.5 Levels Of Sentiment Analysis

5.1 Document level

It deals with tagging individual documents with their sentiment. In Document level the whole document is classify eitherinto positive or negative class.

General Approach:

Find the sentiment polarities of individual sentences or words and combine them together to find the polarity of the document.

Other approaches:

Complex linguistic phenomena like co-reference resolution, pragmatics, etc.

Various Tasks involved in this are:

- Task: Sentiment Classification of whole document
- Classes: Positive, negative and neutral
- Assumption :Each Document focuses on a single object (not true in discussion posts, blogs, etc.) and contain opinion from a single opinion holder

5.2 Sentence or phrase level

Sentence-level Sentiment Analysis deals with tagging individual sentences with their respective sentiment polarities. Sentence level sentiment classification classifies sentence into positive, negative or neutral class.

General approach:

find the sentiment orientation of individual words in the sentence/phrase and then to combine them to determine the sentiment of the whole sentence or phrase.

Other approaches:

consider discourse structure of the text

Various Tasks involved in this are:

• Task 1: Identifying Subjective/ Objective Sentences

Classes: Objective and Subjective

• Task 2: Sentiment Classification of Sentences

Classes: positive and negative

Assumption: A sentence contains only one Opinion which may not always be true

5.3 Aspect level or Feature level

It deals with labeling each word with their sentiment and also identifying the entity towards which the sentiment is directed. Aspect or Feature level sentiment classification concerns with identifying and extracting product features from the source data. Techniques like dependency parser and discourse structures are used in this.

Various Tasks involved in this are:

- Task1: Identify and extract object features that have been commented on by an opinion holder (eg. A reviewer)
- Task2: Determining whether the opinions on features are negative, positive or neutral
- Task 3: Find feature synonyms

5.4 Word Level

Most recentworks have used the prior polarity of words and phrases for sentiment classification at sentence and document levels Word sentiment classification use mostly adjectives as features but adverbs.

The two methods of automatically annotating sentiment at the word level are:

- (1) Dictionary-Based Approaches
- (2) Corpus-Based Approaches.

6. EVALUATION OF SENTIMENT CLASSIFICATION

The performance of sentiment classification can be evaluated by using four indexes calculated as the following equations:

Accuracy = (TP+TN)/(TP+TN+FP+FN)

Precision = TP/(TP+FP)

Recall = TP/(TP+FN)

 $F1 = (2 \times Precision \times Recall)/(Precision + Recall)$

In which TP, FN, FP and TN refer respectively to the number of true positive instances, the number of false negative instances, the number of false positive instances and the number of true negative instances, as defined in the table 1.

Table 3. Confusion Matrix

	Predicted Positives	Predicted Negatives
Actual Positive	TP	FN
Actual Negative	FP	TN

7. RESULTS AND DISCUSSION

We used the twitter dataset publicly made available by Stanford university. Analyses was done on this labeled datasets using various feature extraction technique. We used the framework where the preprocessor is applied to the raw sentences which make it more appropriate to understand. Further, the different machine learning techniques trains the dataset with feature vectors and then the semantic analysis offers a large set of synonyms and similarity which provides the polarity of the content.

Dataset Description:

Train Data	45000
Negative	23514
Positive	21486

Test Data	44832
Negative	22606
Positive	22226

A. Baseline Algorithm:

The baseline algorithm used is Naïve Bayeswithout preprocessed data and unigram model. Following table shows the accuracy obtained at different sizes for the baseline algorithm.

Table 4. Accuracy of Baseline Algorithm

Dataset	Accuracy
10	0.46475731620
50	0.533324411135
100	0.54744379015

500	0.612375089222
1000	0.652301927195
5000	0.697403640257
10000	0.712928265525
15000	0.717389364739
20000	0.722764989293
25000	0.729478943612
30000	0.729122055675
35000	0.73244557459
40000	0.733226266952
45000	0.736549785867

Following are the details on most informative features after the classifier is executed on train data.

sad = True	neg:pos	=	37.6 : 1.0
worst. = True	neg:pos	=	32.4:1.0
crying = True	neg:pos	=	24.7:1.0
fml = True	neg:pos	=	24.1:1.0
hurts = True	neg:pos	=	21.2:1.0
awful = True	neg:pos	=	21.1:1.0
ugh. = True	neg:pos	=	20.4:1.0
terrible = True boo. = True cancelled = True	neg:pos	=	20.4 : 1.0 19.2 : 1.0 19.2 : 1.0

B. Naïve Bayes Algorithm:

Effect of Stopwords

WhenNaiveBayes(Baseline)wasrun,itgaveanaccuracyof73.65pe rcent,whichisconsideredasthebaselineresult.Thenextthingusedwasremoval

stopword.WhenstopwordswereremovedandNaiveBayeswasrun,i tgaveanaccuracyof74.56percent.Following table shows the accuracy obtained at different sizes for the Naïve Bayes with stopwords removed and using preprocessed data and based on unigram model.

Table 5. Accuracy of Naïve Bayes Algorithm (Stopword removal+unigram)

Dataset	Accuracy
10	0.522305496074
50	0.58333333333
100	0.593839221984
500	0.649134546752
1000	0.673536759458
5000	0.7005710207
10000	0.717300142755
15000	0.725486259814
20000	0.731441827266
25000	0.734653818701
30000	0.738891862955
35000	0.740743219129
40000	0.742148465382
45000	0.745605817273

Most Informative FeaturesFor Naïve Bayes with stopwords removed and unigram model are,

 $bummed = True \qquad neg: pos = 34.8: 1.0$

```
disappointed = True neg: pos = 28.8:1.0
sad = True
               neg:pos =
                            27.6:1.0
awful = True
                          20.3:1.0
              neg:pos =
              neg:pos =
ugh = True
                           19.3:1.0
poor = True
                           19.3:1.0
              neg:pos =
sucks = True
                  neg:pos =
                              18.7:1.0
upset = True
                 neg:pos =
                               18.0:1.0
argh = True
                neg:pos =
                           17.3:1.0
battery = True
                             16.6:1.0
                neg:pos =
```

The results are slightly different; this was the case even with Linear SVC. This shows that stopwords really affect the predictions. An intuition to this can be obtained from the fact that given the short length of tweets, people generally use stopwords such as and, while, before, after and so on. Thus removal of stopwords makes a lot of difference to the accuracy.

Effect of Bigram:

Bigram uses a combination of two words as a feature. Bigram effectively captures some features in the data that unigram fails to capture. For example, words like 'not sad', 'not good' clearly say that the sentiment is negative. This effect can be clearly seen from the increase in accuracy from 74.56(Unigram) to 76.44 percent which is almost a 2% increase. Following table shows the accuracy obtained at different sizes for the Naïve Bayes algorithm with bigram model.

Table 6. Accuracy of Naïve Bayes Algorithm (Stopword removal+Bigram)

Datamat	
Dataset	Accuracy
10	0.544990185582
50	0.593593861527
100	0.591407922912
500	0.654956281228
1000	0.67193076374
5000	0.718214668094
10000	0.730973411849
15000	0.740609386153
20000	0.746431120628
25000	0.75073608137
30000	0.755041042113
35000	0.758453783012
40000	0.762892576731
45000	0.764476266952

The most informative features for Naive Bayes with Bigrams as features.

```
('so', 'sad') = True
                                neg:pos =
                                              55.2:1.0
sad. = True
                               44.2:1.0
                 neg:pos =
bummed = True
                   neg:pos =
                                  33.8:1.0
horrible = True
                                neg: pos
                                              32.0:1.0
('USERNAME', 'welcome') = True pos :neg =
                                              29.5:1.0
('welcome', 'to') = True
                            pos :neg =
                                          28.1:1.0
sad = True
                                27.5:1.0
                 neg: pos
                           =
('i', 'lost') = True
                                    24.7:1.0
                                =
                       neg:pos
died = True
                  neg: pos
                            =
                                 24.3:1.0
('miss', 'him') = True
                         neg:pos = 24.1:1.0
```

Effect of using Trigram:.

Running Naïve Bayes using Trigrams, bigrams and unigrams together gave an accuracy of 75.41 percent which is less than the accuracy obtained when Bigrams were used as a feature. Also this feature combination bloats up the feature space exponentially and the execution becomes extremely slow. Hence for further analysis, the trigrams are not considered as they do not have a notice able impact on the accuracy. Following table shows the accuracy obtained at different sizes for the Naïve Bayes algorithm with Trigram model.

Table 7. Accuracy of Naïve Bayes Algorithm (Stopword removal+Trigram)

Dataset	Accuracy
10	0.486995895789
50	0.528484118487
100	0.581571199143
500	0.634346002855
1000	0.654331727338
5000	0.703403818701
10000	0.721002855103
15000	0.731352605282
20000	0.737419700214
25000	0.742148465382
30000	0.74823786581
35000	0.748773197716
40000	0.753234296931
45000	0.754171127766

The most informative features for Naive Bayes with Trigrams as features.

```
('so', 'sad') = True
                        neg:pos =
                                      59.1:1.0
('lost', 'my') = True
                         neg:pos =
                                       38.9:1.0
('i', 'miss', 'my') = True
                        neg:pos
                                       36.9:1.0
('going', 'to', 'miss') = True
                                                28.5:1.0
                                 neg:pos =
                                          25.4:1.0
('miss', 'him') = True
                            neg:pos =
('happy', "mother's", 'day') = True pos :neg = 25.0 : 1.0
("can't", 'sleep') = True
                                            21.5:1.0
                             neg:pos =
('sad', 'that') = True
                                      21.5:1.0
                        neg:pos
('miss', 'my') = True
                         neg:pos =
                                        21.4:1.0
('i', 'lost') = True
                     neg:pos =
                                   20.9:1.0
```

Following graph shows the summary of the results obtained by using different features and variation in the naïve bayes algorithm.

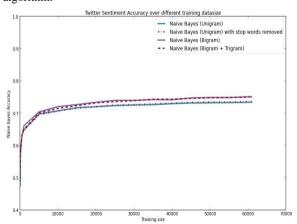


Fig.6 Graph Representing Different results obtained for Naïve Bayes Algorithm.

Table 8. Accuracy of Naïve Bayes Algorithm

Algorithm	Accuracy
Naïve Bayes (unigram)	74.56
Naïve Bayes (bigram)	76.44
Naïve Bayes (trigram)	75.41

C. Support Vector Machine (SVM): Effect using unigram

Following table shows the accuracy obtained at different sizes for the SVM algorithm with unigram model.

Table 9. Accuracy of SVM Algorithm (Unigram)

Dataset	Accuracy
10	0.525450571021
50	0.550521948608
100	0.569726980728
500	0.6261375803
1000	0.660421127766
5000	0.726222341185
10000	0.739806388294
15000	0.748973947181
20000	0.75426034975
25000	0.758096895075
30000	0.76130888651
35000	0.762847965739
40000	0.76556923626
45000	0.766862955032

Effect using Bigram

Following table shows the accuracy obtained at different sizes for the SVM algorithm with Bigram model.

Table 10. Accuracy of SVM Algorithm (Bigram)

Dataset	Accuracy
10	0.500223054961
50	0.574232690935
100	0.56437366167
500	0.632293897216
1000	0.657989828694
5000	0.725486259814
10000	0.746609564597
15000	0.756468593862
20000	0.761487330478
25000	0.767375981442
30000	0.771011777302
35000	0.77210474661
40000	0.775941291934
45000	0.777324232691

Table 10. Summary for Accuracy of SVM Algorithm

Algorithm	Accuracy
SVM with unigram	76.68
SVM with bigram	77.73

D. Maximum Entropy

In Maximum Entropy Classifier, no assumptions are taken regarding the relationship between features.we obtained an accuracy of 74.93 percent with unigram model

With all the features considered, the results show that SVM outperforms NaiveBayes and maximum entropy as well in all cases. In particular, the feature combination of Slang stopwords removal and Bigram gives the maximum accuracy of 77.73 with SVM. Maximum Entropy model gives an

accuracy consistently in-between NaiveBayes and SVM. Also it runs iteratively and takes a large amount of time to run. Hence MaxEnt was not used for all the feature combinations.

Table 11. Summary Of Results For Unigram

Method	Accuracy(Unigram)
Baseline	73.65
Naïve Bayes	74.56
SVM	76.68
Maximum Entropy	74.93

As the table shows, when the processing, analysis was done on the bigger dataset, the accuracy scaled upto a great extent. NaiveBayes baseline scaled upto 76.44 and SVM scaled upto 77.73 percent. The best result tested thus far, was obtained when SVM was used on a feature set of a combination of Unigram, Bigram with stopwords removal, gave an accuracy of 77.73. MaxEnt also performed well and gave an accuracy of 74.93 when stopwords was removed.

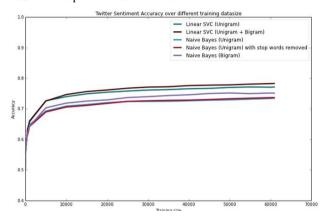


Fig.7 Graph Representing Different results obtained for Naïve Bayes Algorithm And Linear SVC (SVM).

8. CHALLENGES IN SENTIMENT ANALYSIS

Sentiment Analysis is a very challenging task. Following are some of the challenges[13] faced in Sentiment Analysis of Twitter.

1. Identifying subjective parts of text:

Subjective parts represent sentiment-bearing content. The same word can be treated as subjective in one case, or an objective in some other. This makes it difficult to identify the subjective portions of text.

For example:

- 1. The language of the Mr.Dennis was very crude.
- 2. Crude oil is obtained by extraction from the sea beds.

The word 'crude' is used as an opinion in first example, while it is completely objective in the second example.

2. Domain dependence[24]:

The same sentence or phrase can have different meanings in different domains. For Example, the word 'unpredictable' is positive in the domain of movies, dramas ,etc, but if the same word is used in the context of a vehicle's steering, then it has a negative opinion.

3. Sarcasm Detection:

Sarcastic sentences express negative opinion about a target using positive words in unique way.. *Example*:

"Nice perfume. You must shower in it."

The sentence contains only positive words but actually it expresses a negative sentiment.

4. Thwarted expressions:

There are some sentences in which only some part of text determines the overall polarity of the document.

Example:

"This Movie should be amazing. It sounds like a great plot, the popular actors, and the supporting cast is talented as well."

In this case, a simple bag-of-words approaches will term it as positive sentiment, but the ultimate sentiment is negative.

5. Explicit Negation of sentiment:

Sentiment can be negated in many ways as opposed to using simple no, not, never, etc. It is difficult to identify such negations.

Example:

"It avoids all suspense and predictability found in Hollywood movies."

Here the words suspense and predictable bear a negative sentiment, the usage of 'avoids' negatestheir respective sentiments.

6. Order dependence:

Discourse Structure analysis is essential for Sentiment Analysis/Opinion Mining.

Example:

A is better than B, conveys the exact opposite opinion from, B is better than A.

7. Entity Recognition:

There is a need to separate out the text about a specific entity and then analyze sentiment towards it.

Example:

"I hate Microsoft, but I like Linux".

A simple bag-of-words approach will label it as neutral, however, it carries a specific sentiment for both the entities present in the statement.

8. Building a classifier for subjective vs. objective tweets.

Current research work focuses mostly on classifying positive vs. negative correctly. There is need to look at classifying tweets with sentiment vs. no sentiment closely.

9. Handling comparisons.

Bag of words model doesn't handle comparisons very well. *Example:*

"IIT's are better than most of the private colleges", the tweet would be considered positive for both IIT's and private colleges using bag of words model because it doesn't take into account the relation towards "better".

10. Applying sentiment analysis to Facebook messages.

There has been less work on sentiment analysis on Facebook data mainly due to various restrictions by Facebook graph api and security policies in accessing data.

11. Internationalization [16,17].

Current Research work focus mainly on English content, but Twitter has many varied users from across.

9. APPLICATIONS OF SENTIMENT ANALYSIS

Sentiment Analysis has many applications in various Fields.

1. Applications that use Reviewsfrom Websites:

Today Internet has a large collection of reviews and feedbacks on almost everything. This includes product reviews, feedbacks on political issues, comments about services, etc. Thus there is a need for a sentiment analysis system that can extract sentiments about a particular product or services. It will help us to automate in provision of feedback or rating for the given product, item, etc. This would serve the needs of both the users and the vendors.

2. Applications as a Sub-component Technology

A sentiment predictor system can be helpful in recommender systems as well. The recommender system will not recommend items that receive a lot of negative feedback or fewer ratings.

In online communication, we come across abusive language and other negative elements. These can be detected simply by identifying a highly negative sentiment and correspondingly taking action against it.

3. Applications in Business Intelligence

It has been observed that people nowadays tend to look upon reviews of products which are available online before they buy them. And for many businesses, the online opinion decides the success or failure of their product. Thus, Sentiment Analysis plays an important role in businesses. Businesses also wish to extract sentiment from the online reviews in order to improve their products and in turn their reputation and help in customer satisfaction.

4. Applications across Domains:

Recentresearches in sociology and other fields like medical, sports have also been benefitted by Sentiment Analysis that show trends in human emotions especially on social media.

5. Applications In Smart Homes

Smart homes are supposed to be the technology of the future. In future entire homes would be networked and people would be able to control any part of the home using a tablet device. Recently there has been lot of research going on Internet of Things(IoT). Sentiment Analysis would also find its way in IoT. Like for example, based on the current sentiment or emotion of the user, the home could alter its ambiance to create a soothing and peaceful environment.

Sentiment Analysis can also be used in trend prediction. By tracking public views, important data regarding sales trends and customer satisfaction can be extracted.

10. CONCLUSION

In this paper, we provide a survey and comparative study of existing techniques for opinion mining including machine learning and lexicon-based approaches, together with cross domain and cross-lingual methods and some evaluation metrics. Research results show that machine learning methods, such as SVM and naive Bayes have the highest accuracy and can be regarded as the baseline learning methods, while lexicon-based methods are very effective in some cases, which require few effort in human-labeled document .We also studied the effects of various features on classifier. We can conclude that more the cleaner data, more accurate results can be obtained. Use of bigram model provides better sentiment

accuracy as compared to other models. We can focus on the study of combining machine learning method into opinion lexicon method in order to improve the accuracy of sentiment classification and adaptive capacity to variety of domains and different languages.

11. REFERENCES

- [1] A.Pak and P. Paroubek. 'Twitter as a Corpus for Sentiment Analysis and Opinion Mining". In Proceedings of the Seventh Conference on International Language Resources and Evaluation, 2010, pp.1320-1326
- [2] R. Parikh and M. Movassate, "Sentiment Analysis of User- GeneratedTwitter Updates using Various Classi_cation Techniques", CS224N Final Report, 2009
- [3] Go, R. Bhayani, L.Huang. "Twitter Sentiment ClassificationUsing Distant Supervision". Stanford University, Technical Paper,2009
- [4] L. Barbosa, J. Feng. "Robust Sentiment Detection on Twitterfrom Biased and Noisy Data". COLING 2010: Poster Volume,pp. 36-44.
- [5] Bifet and E. Frank, "Sentiment Knowledge Discovery inTwitter Streaming Data", In Proceedings of the 13th InternationalConference on Discovery Science, Berlin, Germany: Springer, 2010, pp. 1-15.
- [6] Agarwal, B. Xie, I. Vovsha, O. Rambow, R. Passonneau, "Sentiment Analysis of Twitter Data", In Proceedings of the ACL 2011Workshop on Languages in Social Media, 2011, pp. 30-38
- [7] Dmitry Davidov, Ari Rappoport." Enhanced Sentiment Learning Using Twitter Hashtags and Smileys". Coling 2010: Poster Volumepages 241{249, Beijing, August 2010
- [8] Po-Wei Liang, Bi-Ru Dai, "Opinion Mining on Social MediaData", IEEE 14th International Conference on Mobile Data Management, Milan, Italy, June 3 - 6, 2013, pp 91-96, ISBN: 978-1-494673-6068-5, http://doi.ieeecomputersociety.org/10.1109/MDM.2013.
- [9] Pablo Gamallo, Marcos Garcia, "Citius: A Naive-Bayes Strategyfor Sentiment Analysis on English Tweets", 8th InternationalWorkshop on Semantic Evaluation (SemEval 2014), Dublin, Ireland, Aug 23-24 2014, pp 171-175.
- [10] Neethu M,S and Rajashree R," Sentiment Analysis in Twitter using Machine Learning Techniques" 4th ICCCNT 2013, at Tiruchengode, India. IEEE – 31661
- [11] P. D. Turney, "Thumbs up or thumbs down?: semantic orientation applied to unsupervised classification of reviews," in Proceedings of the 40th annual meeting on association for computational linguistics, pp. 417–424, Association for Computational Linguistics, 2002.

- [12] J. Kamps, M. Marx, R. J. Mokken, and M. De Rijke, "Using wordnet to measure semantic orientations of adjectives," 2004.
- [13] R. Xia, C. Zong, and S. Li, "Ensemble of feature sets and classification algorithms for sentiment classification," Information Sciences: an International Journal, vol. 181, no. 6, pp. 1138–1152, 2011.
- [14] ZhunchenLuo, Miles Osborne, TingWang, An effective approachto tweets opinion retrieval", Springer Journal onWorldWideWeb,Dec 2013, DOI: 10.1007/s11280-013-0268-7.
- [15] Liu, S., Li, F., Li, F., Cheng, X., &Shen, H.. Adaptive cotraining SVM for sentiment classification on tweets. In Proceedings of the 22nd ACMinternational conference on Conference on information & knowledgemanagement (pp. 2079-2088). ACM,2013.
- [16] Pan S J, Ni X, Sun J T, et al. "Cross-domain sentiment classification viaspectral feature alignment". Proceedings of the 19th international conference on World wide web. ACM, 2010: 751-760.
- [17] Wan, X.."A Comparative Study of Cross-Lingual SentimentClassification". In Proceedings of the The 2012 IEEE/WIC/ACMInternational Joint Conferences on Web Intelligence and IntelligentAgent Technology-Volume 01 (pp. 24-31).IEEE Computer Society.2012
- [18] Socher, Richard, et al. "Recursive deep models for semanticcompositionality over a sentiment Treebank." Proceedings of theConference on Empirical Methods in Natural Language Processing(EMNLP). 2013.
- [19] Meng, Xinfan, et al. "Cross-lingual mixture model for sentimentclassification." Proceedings of the 50th Annual Meeting of the Association for Computational Linguistics Volume 1,2012
- [20] Taboada, M., Brooke, J., Tofiloski, M., Voll, K., &Stede, M.. "Lexicon basedmethods for sentiment analysis". Computational linguistics, 2011:37(2), 267-307.
- [21] Li, S., Xue, Y., Wang, Z., & Zhou, G.. "Active learning for cross-domainsentiment classification". In Proceedings of the Twenty-Thirdinternational joint conference on Artificial Intelligence (pp. 2127-2133). AAAI Press, 2013
- [22] Bollegala, D., Weir, D., & Carroll, J.. Cross-Domain SentimentClassification using a Sentiment Sensitive Thesaurus. Knowledge andData Engineering, IEEE Transactions on, 25(8), 1719-1731,2013
- [23] Pang, B.and Lee, L. "A sentimental education: Sentiment analysis using subjectivity summarization based on minimum cuts". 42nd Meeting of the Association for Computational Linguistics[C] (ACL-04). 2004, 271-278.
- [24] V. M. K. Peddinti and P. Chintalapoodi, "Domain adaptation in sentiment analysis of twitter," in Analyzing Microtext Workshop, AAAI, 2011.

IJCA™: www.ijcaonline.org